

Home > Getting Started > BROWN, HARRY

Candidate Summary

BROWN, HARRY C

TABLE 1: Elections

Details	State	Year	Office	Election Status	Party	Incumbency Status	Total
See Details	NC	2010	SENATE DISTRICT 006	Won	REPUBLICAN	Incumbent	\$189,752
See Details	NC	2008	SENATE DISTRICT 006	Won	REPUBLICAN	Incumbent	\$56,545
See Details	NC	2006	SENATE DISTRICT 006	Won	REPUBLICAN	Incumbent	\$120,588
See Details	NC	2004	SENATE DISTRICT 006	Won	REPUBLICAN	Challenger	\$183,602
See Details	NC	2002	HOUSE DISTRICT 014	Lost - Primary Election	DEMOCRAT	Open Seat	\$15,470
						Grand Total	\$565,957

return to top

Industry Profile



Noteworthy Contributors are contributors that give in multiple states, are significant within their home state, or belong to a national organization with activity in multiple states. Contribution totals listed include contributions to this candidate for election cycles in the listed years.

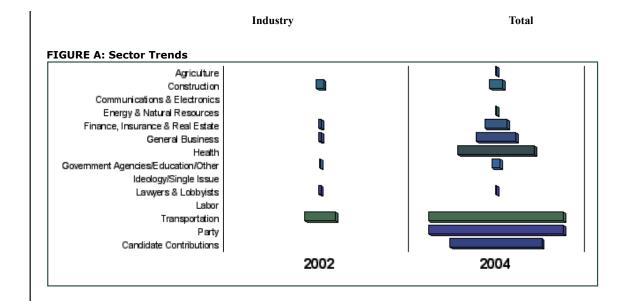
FILTER Results: 1-50 of 68 Page: 1 <u>2</u>	↓ JUMP		
TABLE 2: Noteworthy Contributors to BROWN, HARRY C Noteworthy Contributor	: Years	Records	↓Total↓
NORTH CAROLINA AUTO DEALERS ASSOCIATION <i>Automotive</i>	2004-2010	9	\$32,00
NORTH CAROLINA REPUBLICAN PARTY Party Committees	2004	2	\$17,97
NORTH CAROLINA MEDICAL SOCIETY Health Professionals	2004-2010	5	\$15,00
BRANCH BANKING & TRUST CORP Commercial Banks	2004-2010	10	\$13,25

Noteworthy Contributor	Years	Records	↓Total↓
NATIONWIDE Insurance	2006-2010	5	\$10,75
VARIETY WHOLESALERS Retail Sales	2004	2	\$8,00
NORTH CAROLINA ASSOCIATION OF REALTORS Real Estate	2006-2010	5	\$7,25
PROGRESS ENERGY Electric Utilities	2006-2010	7	\$7,15
NORTH CAROLINA FARM BUREAU Farm Bureau	2006-2010	3	\$6,50
DUKE ENERGY Miscellaneous Energy	2006-2010	5	\$6,00
BANK OF AMERICA Commercial Banks	2006-2010	5	\$5,50
WILMINGTON ANESTHESIOLOGISTS Health Professionals	2006-2010	3	\$5,50
NORTH CAROLINA PORK COUNCIL Livestock	2006-2010	5	\$4,50
COCA-COLA BOTTLING CO CONSOLIDATED Food & Beverage	2006-2010	3	\$4,25
NORTH CAROLINA HOME BUILDERS ASSOCIATION Home Builders	2006-2010	6	\$4,25
CENTURYLINK Telecom Services & Equipment	2010	2	\$4,00
CITIZENS FOR HIGHER EDUCATION <i>Education</i>	2004-2006	2	\$4,00
RJ REYNOLDS TOBACCO Tobacco companies & tobacco product sales	2006-2010	3	\$4,00
WAL-MART Retail Sales	2010	1	\$4,00
BLUE CROSS BLUE SHIELD OF NORTH CAROLINA Insurance	2006-2010	5	\$3,00
NORTH CAROLINA HOSPITAL ASSOCIATION Hospitals & Nursing Homes	2006-2010	5	\$3,00
NORTH CAROLINA ASSOCIATION OF ELECTRIC COOPERATIVES Electric Utilities	2010	3	\$2,80
NORTH CAROLINA BEER & WINE WHOLESALERS ASSOCIATION Beer, Wine & Liquor	2008-2010	4	\$2,75
STATE FARM INSURANCE Insurance	2006-2010	3	\$2,75
EASTERN BAND OF CHEROKEE INDIANS Tribal Governments	2006-2010	2	\$2,50
NORTH CAROLINA RESTAURANT & LODGING ASSOCIATION Lodging & Tourism	2008-2010	2	\$2,50
NATIONAL RURAL ELECTRIC COOPERATIVE ASSOCIATION Electric Utilities	2006-2008	5	\$2,30
COCA-COLA Food & Beverage	2008	1	\$2,00

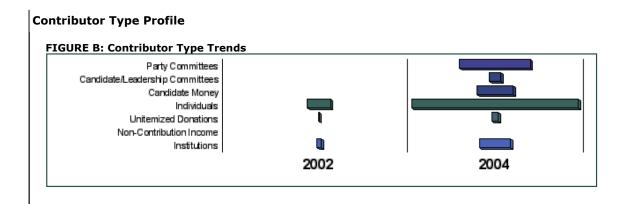
Noteworthy Contributor	Years	Records	↓Total↓
FIRST CITIZENS BANK Commercial Banks	2004-2010	4	\$1,750
NORTH CAROLINA ADVOCATES FOR JUSTICE Lawyers & Lobbyists	2006-2010	3	\$1,500
TIME WARNER Telecom Services & Equipment	2006-2010	2	\$1,500
UNIVERSITY DEVELOPMENT COALITION Education	2008-2010	2	\$1,500
NORTH CAROLINA ASSOCIATION OF NURSE ANESTHETISTS Health Professionals	2006-2010	3	\$1,25
AT&T Telecom Services & Equipment	2010	2	\$1,00
EMBARQ Telecom Services & Equipment	2008	2	\$1,00
ENTERPRISE RENT-A-CAR Automotive	2010	1	\$1,00
JOHN DEERE & CO Agricultural Services & Products	2010	1	\$1,00
MARATHON OIL Oil & Gas	2010	1	\$1,00
MCGUIREWOODS Lawyers & Lobbyists	2010	1	\$1,00
NORTH CAROLINA CHAMBER OF COMMERCE Business Associations	2010	1	\$1,00
NORTH CAROLINA TELEPHONE COOPERATIVE COALITION Telecom Services & Equipment	2010	1	\$1,00
WACHOVIA BANK Commercial Banks	2006	1	\$1,00
NORTH CAROLINA STATE OPTOMETRIC SOCIETY Health Professionals	2008-2010	2	\$90
BELLSOUTH Telecom Services & Equipment	2006	1	\$75
PFIZER Pharmaceuticals & Health Products	2006-2010	2	\$75
NORFOLK SOUTHERN Railroads	2006-2010	2	\$70
ALLSTATE INSURANCE Insurance	2006-2008	2	\$60
AMERICAN EXPRESS Miscellaneous Finance, Insurance & Real Estate	2010	1	\$50
CAROLINAS ASSOCIATED GENERAL CONTRACTORS General Contractors	2008	1	\$50
CENTURY 21 Uncoded	2006	1	\$50

TABLE 3: Top 15 All Time Industries

Industry	Total
Automotive	\$130,312
Health Professionals	\$56,325
Party Committees	\$41,050
Commercial Banks	\$23,150
Insurance	\$20,370
Candidate Self-finance	\$19,544
Retail Sales	\$14,850
Food & Beverage	\$14,250
Real Estate	\$12,650
Electric Utilities	\$12,250
General Contractors	\$9,150
Telecom Services & Equipment	\$8,750
Candidate Committees	\$8,600
Livestock	\$7,500
Lawyers & Lobbyists	\$7,400



return to top



return to top

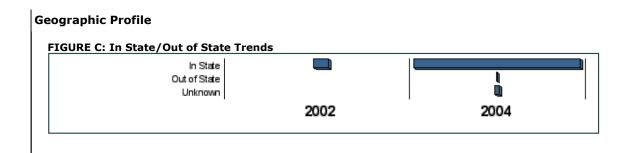



TABLE 4: Top 15 All Time Citi	es View by :	City	State	Zip	
City,	State			Total	
Raleigh, NC					\$171,622
Jacksonville, NC					\$128,607
Charlotte, NC					\$27,100
Swansboro, NC					\$18,000
Winston Salem, NC					\$17,000
Hubert, NC					\$14,220
Wilmington, NC					\$11,050
Columbus, OH					\$10,750
Greensboro, NC					\$8,950
Sneads Ferry, NC					\$8,325
Fayetteville, NC					\$7,850
Durham, NC					\$6,550
Rocky Mount, NC					\$5,150
Elizabeth City, NC					\$4,500
Greenville, NC					\$4,500



http://www.follow the money.org/database/unique candidate.phtml?uc = 6055

833 N. Last Chance Gulch -- Helena, MT 59601 Phone: (406) 449-2480 | (406) 457-2091 (fax) © Copyright 1999-2011 National Institute on Money in State Politics

Content on this site is licensed under a Creative Commons Attribution-Noncommercial-Share Alike 3.0 United States License by the National Institute on Money in State Politics.