

## Home > Getting Started > ROUZER, DAVID

## **Candidate Summary**

ROUZER, DAVID

**TABLE 1: Elections** 

Details	State	Year	Office	Election Status	Party	Incumbency Status	Total
See Details	NC	2010	SENATE DISTRICT 012	Won	REPUBLICAN	Incumbent	\$180,117
See Details	NC	2008	SENATE DISTRICT 012	Won	REPUBLICAN	Open Seat	\$371,908
						Grand Total	\$552,025

return to top

## **Industry Profile**



Noteworthy Contributors are contributors that give in multiple states, are significant within their home state, or belong to a national organization with activity in multiple states. Contribution totals listed include contributions to this candidate for election cycles in the listed years.



Results: 1-50 of 99 Page: 1 <u>2</u>



## TABLE 2: Noteworthy Contributors to ROUZER, DAVID

Noteworthy Contributor	Years	Records	$\downarrow \mathbf{Total} \downarrow$
NORTH CAROLINA REPUBLICAN PARTY Party Committees	2008	5	\$34,312
NORTH CAROLINA FARM BUREAU Farm Bureau	2008-2010	8	\$16,350
JOHN DEERE & CO Agricultural Services & Products	2008-2010	5	\$8,000
VARIETY WHOLESALERS Retail Sales	2008	2	\$8,000
NORTH CAROLINA ASSOCIATION OF REALTORS Real Estate	2008-2010	4	\$7,500
BANK OF AMERICA Commercial Banks	2008-2010	5	\$6,000
PROGRESS ENERGY Electric Utilities	2008-2010	3	\$5,000

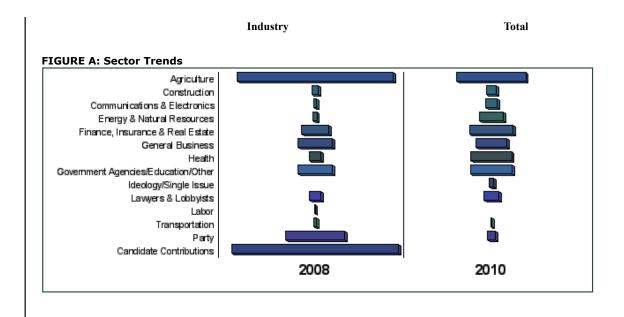
Noteworthy Contributor	Years	Records	↓Total↓
RJ REYNOLDS TOBACCO	2008-2010	5	\$5,000
Tobacco companies & tobacco product sales			
NORTH CAROLINA PORK COUNCIL Livestock	2008-2010	5	\$4,500
BRANCH BANKING & TRUST CORP  Commercial Banks	2010	1	\$4,000
NORTH CAROLINA MEDICAL SOCIETY  Health Professionals	2008-2010	3	\$4,000
WACHOVIA BANK Commercial Banks	2008	3	\$4,000
NATIONWIDE Insurance	2008-2010	3	\$3,500
NORTH CAROLINA FORESTRY ASSOCIATION	2008-2010	3	\$3,000
Forestry & Forest Products STATE FARM INSURANCE	2010	2	\$3,000
Insurance	2010		\$3,000
BLUE CROSS BLUE SHIELD OF NORTH CAROLINA Insurance	2008-2010	3	\$2,600
DUKE ENERGY Miscellaneous Energy	2010	3	\$2,500
AT&T Telecom Services & Equipment	2008-2010	4	\$2,100
CENTURYLINK	2010	2	\$2,000
Telecom Services & Equipment  CITIZENS FOR HIGHER EDUCATION  Education	2010	2	\$2,000
CRITICAL HEALTH SYSTEMS OF NORTH CAROLINA Health Professionals	2008	1	\$2,000
EASTERN BAND OF CHEROKEE INDIANS Tribal Governments	2010	1	\$2,000
ELI LILLY & CO Pharmaceuticals & Health Products	2010	1	\$2,000
INDEPENDENT INSURANCE AGENTS OF NORTH CAROLINA Insurance	2010	1	\$2,000
LORILLARD TOBACCO  Tobacco companies & tobacco product sales	2008-2010	3	\$2,000
PIEDMONT TRIAD ANESTHESIA  Health Professionals	2010	1	\$2,000
TIME WARNER  TV & Movie Production/Distribution	2010	3	\$2,000
NORTH CAROLINA HOSPITAL ASSOCIATION  Hospitals & Nursing Homes	2008-2010	3	\$1,750
NORTH CAROLINA POULTRY FEDERATION	2008-2010	3	\$1,750
Poultry & Eggs			
MCGUIREWOODS  Lawyers & Lobbyists	2008-2010	4	\$1,500
NORTH CAROLINA ASSOCIATION OF ELECTRIC COOPERATIVES  Electric Utilities	2010	4	\$1,500

<b>Noteworthy Contributor</b>	Years	Records	<b>↓Total</b> ↓
NORTH CAROLINA BEER & WINE WHOLESALERS ASSOCIATION Beer, Wine & Liquor	2008-2010	4	\$1,500
NORTH CAROLINA DENTAL SOCIETY Health Professionals	2008-2010	3	\$1,500
UNIVERSITY DEVELOPMENT COALITION  Education	2008-2010	2	\$1,500
WOMBLE CARLYLE SANDRIDGE & RICE Lawyers & Lobbyists	2008	5	\$1,300
ASTRAZENECA Pharmaceuticals & Health Products	2008-2010	3	\$1,250
CAROLINA ASPHALT PAVEMENT ASSOCIATION Building Materials & Equipment	2010	1	\$1,000
COCA-COLA BOTTLING CO CONSOLIDATED Food & Beverage	2008-2010	2	\$1,000
MARATHON OIL Oil & Gas	2010	1	\$1,000
NATIONAL RIFLE ASSOCIATION Gun Control	2010	1	\$1,000
NORTH CAROLINA HOME BUILDERS ASSOCIATION Home Builders	2008	1	\$1,000
NORTH CAROLINA STATE OPTOMETRIC SOCIETY Health Professionals	2008-2010	2	\$1,000
NORTH CAROLINA TELEPHONE COOPERATIVE COALITION Telecom Services & Equipment	2010	1	\$1,000
PATTON BOGGS Lawyers & Lobbyists	2008	2	\$1,000
SMITHFIELD FOODS Food Processing & Sales	2010	2	\$1,000
UNIVERSAL LEAF TOBACCO Tobacco companies & tobacco product sales	2008-2010	2	\$1,000
WARD & SMITH Lawyers & Lobbyists	2008	2	\$1,000
WEYERHAEUSER CO Forestry & Forest Products	2010	1	\$1,000
NORTH CAROLINA BANKERS ASSOCIATION Commercial Banks	2010	2	\$900
SYNGENTA Agricultural Services & Products	2008-2010	3	\$900

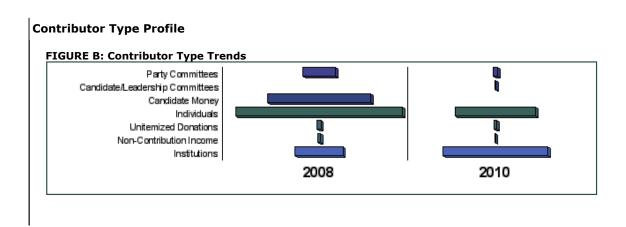
1 2

**TABLE 3: Top 15 All Time Industries** 

Industry	Total
Crop Production & Basic Processing	\$86,967
Candidate Self-finance	\$82,062
Party Committees	\$39,062
Retired	\$31,110
Health Professionals	\$23,350
Tobacco companies & tobacco product sales	\$19,027
Farm Bureau	\$16,650
Commercial Banks	\$16,250
Lawyers & Lobbyists	\$15,634
Insurance	\$12,100
Agricultural Services & Products	\$11,200
Real Estate	\$10,899
Retail Sales	\$10,100
Livestock	\$7,450
Electric Utilities	\$7,000



return to top



return to top

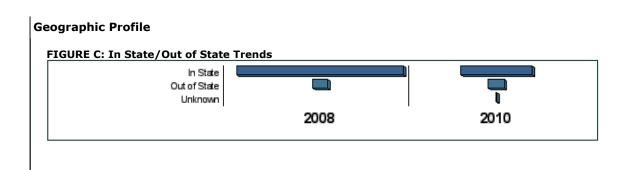


TABLE 4: Top 15 All Time Cities	View by :	City	State	Zip	
City, State	<b>;</b>			Total	
Raleigh, NC					\$127,706
Benson, NC					\$98,822
Wilson, NC					\$41,839
Nashville, NC					\$18,550
Greensboro, NC					\$12,600
Winston Salem, NC					\$12,400
Goldsboro, NC					\$10,850
Charlotte, NC					\$10,250
Washington, DC					\$9,135
Trenton, NC					\$9,000
Clayton, NC					\$8,755
Cary, NC					\$8,600
Durham, NC					\$8,250
Smithfield, NC					\$8,155
Moline, IL					\$8,000

	City, State	Total
return to top		

http://www.follow the money.org/database/unique candidate.phtml?uc=9381

833 N. Last Chance Gulch -- Helena, MT 59601 Phone: (406) 449-2480 | (406) 457-2091 (fax) © Copyright 1999-2011 National Institute on Money in State Politics

Content on this site is licensed under a Creative Commons Attribution-Noncommercial-Share Alike 3.0 United States License by the National Institute on Money in State Politics.

7 of 7